
# **NAVIGATION FUNDING**

#### **National Dredge Meeting**

Paul Clouse Deputy Chief, Navigation 31 August 2022

"The views, opinions and findings contained in this report are those of the authors(s) and should not be construed as an official Department of the Army position, policy or decision, unless so designated by other official documentation."

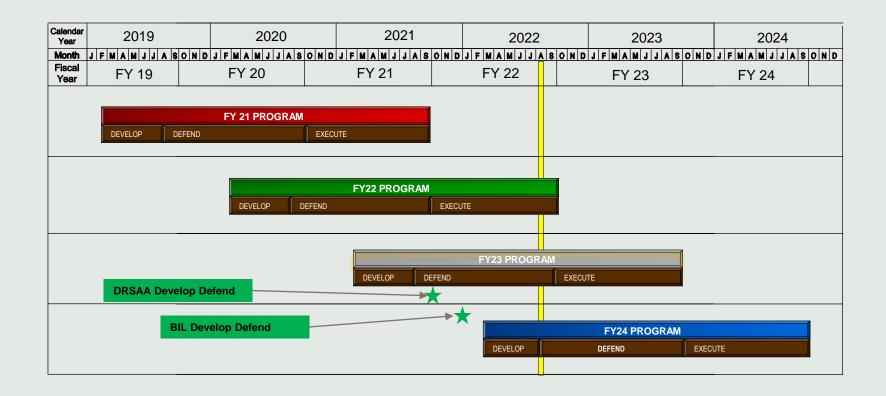






### **Civil Works Program/Budget Timeline**





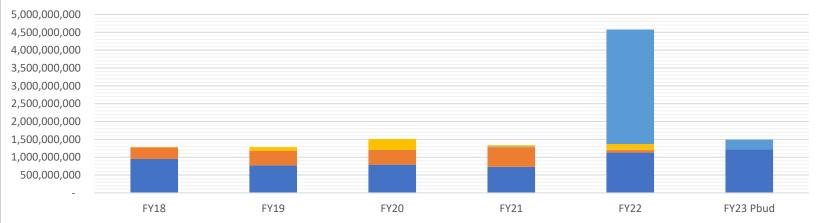


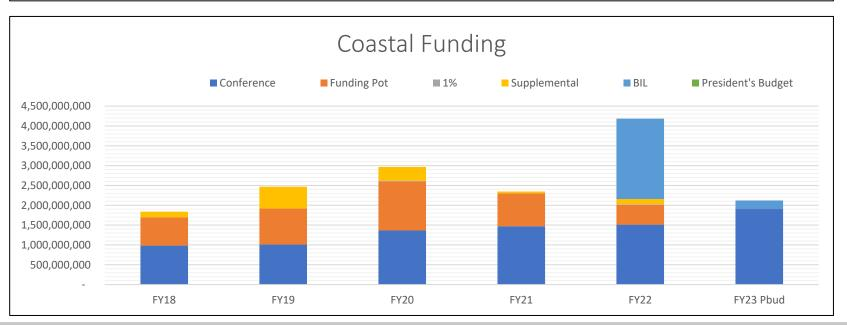
#### **INLAND & COASTAL FUNDING TRENDS**

INCLUDES INVESTIGATIONS, CONSTRUCTION, O&M, AND MR&T. DOES NOT INCLUDE REMAINING ITEMS OR JOINT COSTS

#### Inland Funding





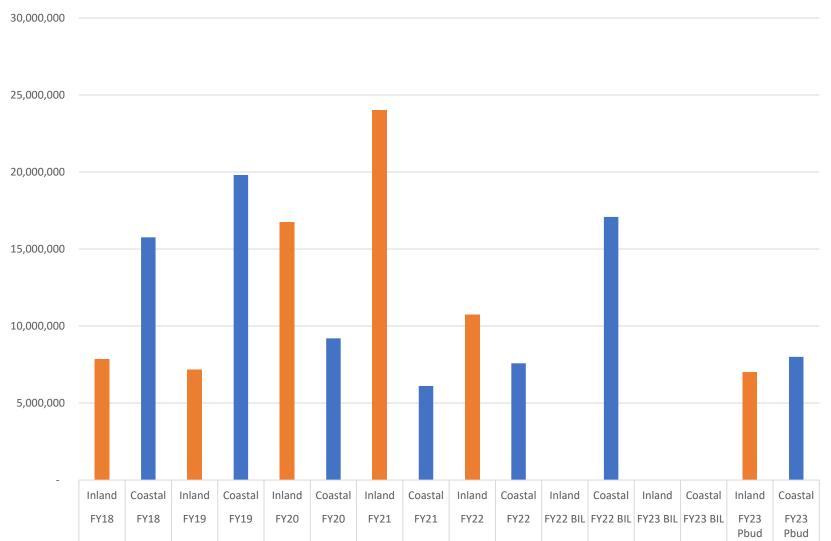




### **INVESTIGATIONS FUNDING TRENDS**

INCLUDES MR&T. DOES NOT INCLUDE REMAINING ITEMS OR JOINT COSTS

Investigations

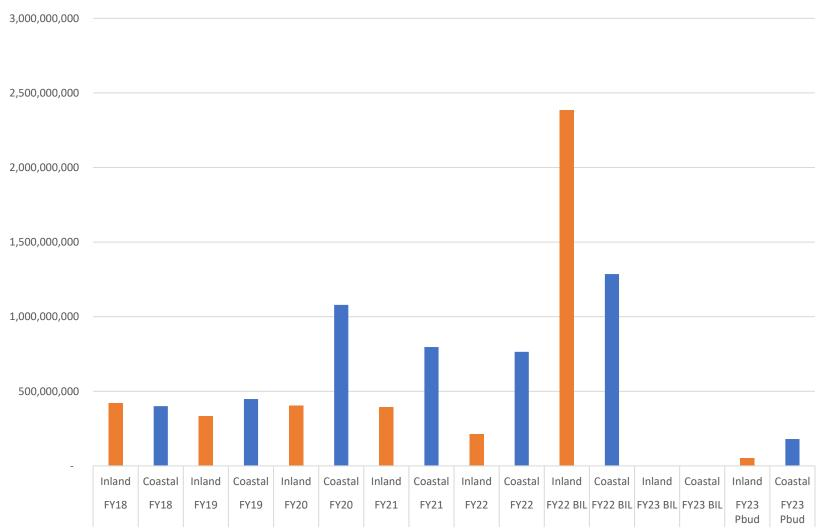




#### **CONSTRUCTION FUNDING TRENDS**

INCLUDES MR&T. DOES NOT INCLUDE REMAINING ITEMS OR JOINT COSTS

Construction





#### **O&M FUNDING TRENDS**

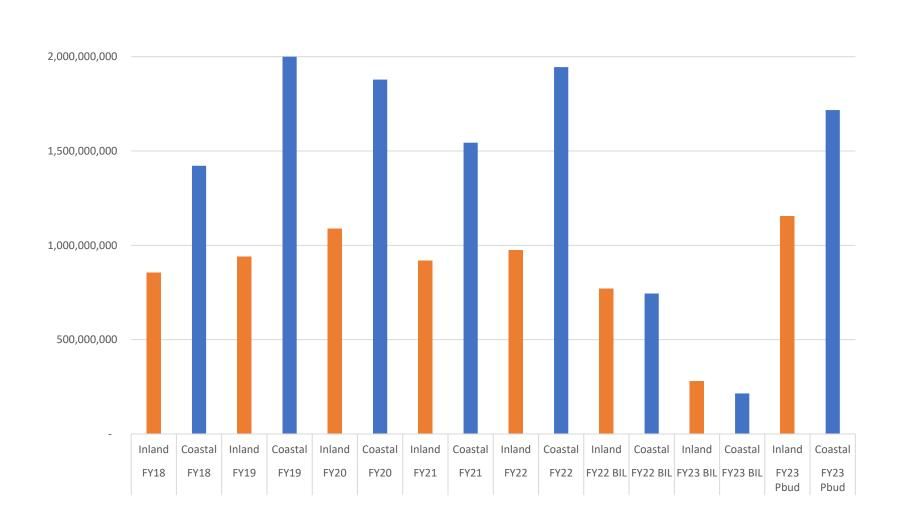


6

INCLUDES MR&T. DOES NOT INCLUDE REMAINING ITEMS OR JOINT COSTS

**Operations & Maintenence** 

2,500,000,000





### FY23 BIL DREDGING (\$81.4M)



7

- LRC: \$1.2M
- MVM: \$1.0M
- MVS: \$2.9M
- NAE: \$36.6M
- NAN: \$6M
- NAP: \$15.7M
- NWP: \$6.2M
- SAJ: \$10.7M
- SWG: \$1.0M



### FY23 PRESIDENT'S BUDGET CONSTRUCTION DREDGING (\$187.3M)



8

- NAO Craney Island: \$30M
- SWG Corpus Christi: \$157.3M



## FY23 PRESIDENT'S BUDGET O&M DREDGING (\$1.402B)



- LRB: \$27.6M
- LRC: \$12.1M
- LRE: \$23.8M
- LRH: \$4.5M
- LRL: \$10.1M
- LRN: \$1.4M
- LRP: \$1.8M
- MVK: \$17.6M
- MVM: \$12.1M
- MVN: \$259.0M
- MVP: \$21.7M
- MVR: \$9.3M
- MVS: \$23.4M
- NAB: \$34.3M
- NAE: \$34.7M
- NAN: \$147.7M
- NAO: \$18.7M
- NAP: \$76.3M

- NWP: \$105.4M
- NWS: \$23.5M
- NWW: \$2.0M
- POA: \$16.6M
- POH: \$3.6M
- SAC: \$37.1M
- SAJ: \$50.8M
- SAM: \$82.0M
- SAS: \$41.3M
- SAW: \$59.8M
- SPL: \$24.5M
- SPN: \$91.4M
- SWG: \$122.0M
- SWL: \$4.1M
- SWT: \$1.6M